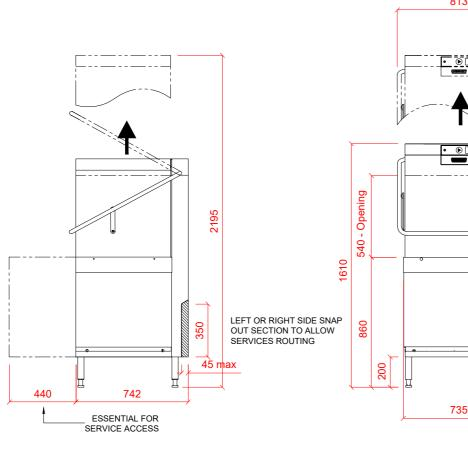
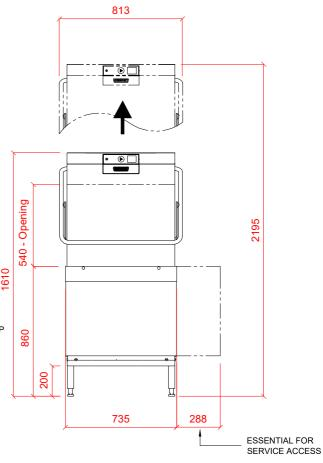


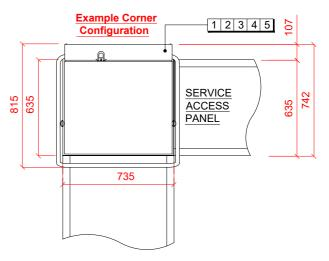
Hood Type Pass Through Dishwasher with Large Chamber

AMXXL-10B









1 Water

22mm CONNECTION VIA 2 METRE FLEXIBLE HOSE, FEMALE TERMINATION.

COLD WATER SUPPLY 10°C @ 0.8 TO 10 BAR MAX. OR

HOT WATER SUPPLY 60°C @ 0.8 TO 10 BAR MAX.

INITIAL TANK FILL 40 LITRES.
RINSE WATER USAGE 2.0 LITRES PER
CYCLE. MAX USAGE 140 LITRES PER HOUR.
OUR MACHINES ARE SUPPLIED WITH CLASS 'AB' AIR
GAP AS STANDARD.

2 Drain

DRAIN - 2 METER FLEXIBLE HOSE TO A 40mm TRAPPED STANDPIPE UP TO 750mm MAX A.F.F.L

FLOW RATE 30 LITRES PER MINUTE. DRAIN RATE TYPICALLY 3 MINUTES.

■Other Services ■

RINSE AGENT HOSE - 2.5 METRE FLEXIBLE. DETERGENT HOSE - 2.5 METRE FLEXIBLE.

3 Electric

16.3kW 400/50/3 + N + E FUSED AT 32amps / PHASE. CONFIGURABLE TO: 10.1kW 400/50/3 + N + E

FUSED AT 25amps / PHASE. SUPPLIED WITH 2.5 METRES OF CABLE.

Notes

Approx Weights: EMPTY: 130kg WITH WATER: 150kg Min distance to Wall to Inside of tabling boxed edge 154.5mm. HEIGHTS MARKED * REPRESENT ±20mm. AUTOMATIC SOIL REMOVAL UNIT CAN BE POSITIONED ON EITHER SIDE OF MACHINE.

PLOT SCALE: 1:25