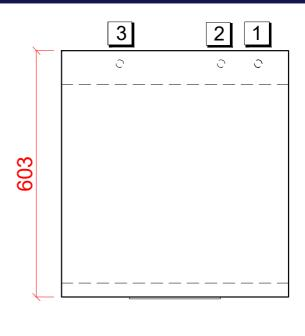
UNDERCOUNTER GLASSWASHERS GP SERIES

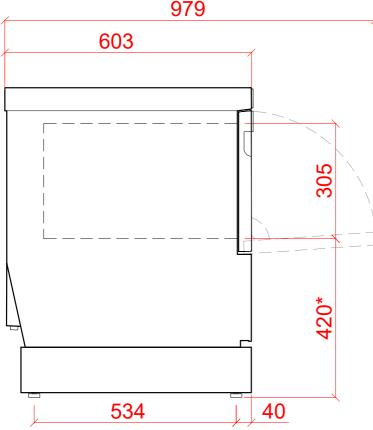


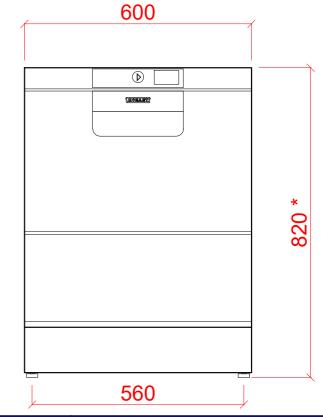
Undercounter Glasswasher with Inbuilt Reverse Osmosis

GPCROI-10C









Water

22mm CONNECTION VIA 2 METRE FLEXIBLE HOSE, FEMALE TERMINATION.

WATER SUPPLY 10 TO 60°C (0° TO 3° CLARK MAX) @ 0.5 TO 6.0 BAR MAX. INITIAL TANK FILL 10.8 LITRES.

RINSE WATER USAGE 1.8 LITRES PER CYCLE. MAX USAGE 108 LITRES PER HOUR.

OUR MACHINES ARE SUPPLIED WITH CLASS 'AB' AIR GAP AS STANDARD.

2 Drain

DRAIN - 2 METRE FLEXIBLE HOSE TO A 40 mm TRAPPED STANDPIPE 800mm MAX A.F.F.L.

FLOW RATE 30 LITRES PER MINUTE.

3 Electric

6.7kW 400/50/3 + N + E FUSED AT 3 x 25amps MACHINE SUPPLIED WITH 2.5 METERS OF CABLE (3 ph).

4.7kW 230/50/1 FUSED AT 25amps OR 3.7kW 230/50/1 FUSED AT 20amps (25) OR 3.3kW 230/50/1 FUSED AT 16amps (25)

Other Services

RINSE AGENT HOSE - 2.5 METRE FLEXIBLE. DETERGENT HOSE - 2.5 METRE FLEXIBLE.

Notes

APPROX WEIGHTS: EMPTY: 65kg's WITH WATER: 87kg's *<u>=</u> + <u>40mm</u>

PLOT SCALE: 1:10